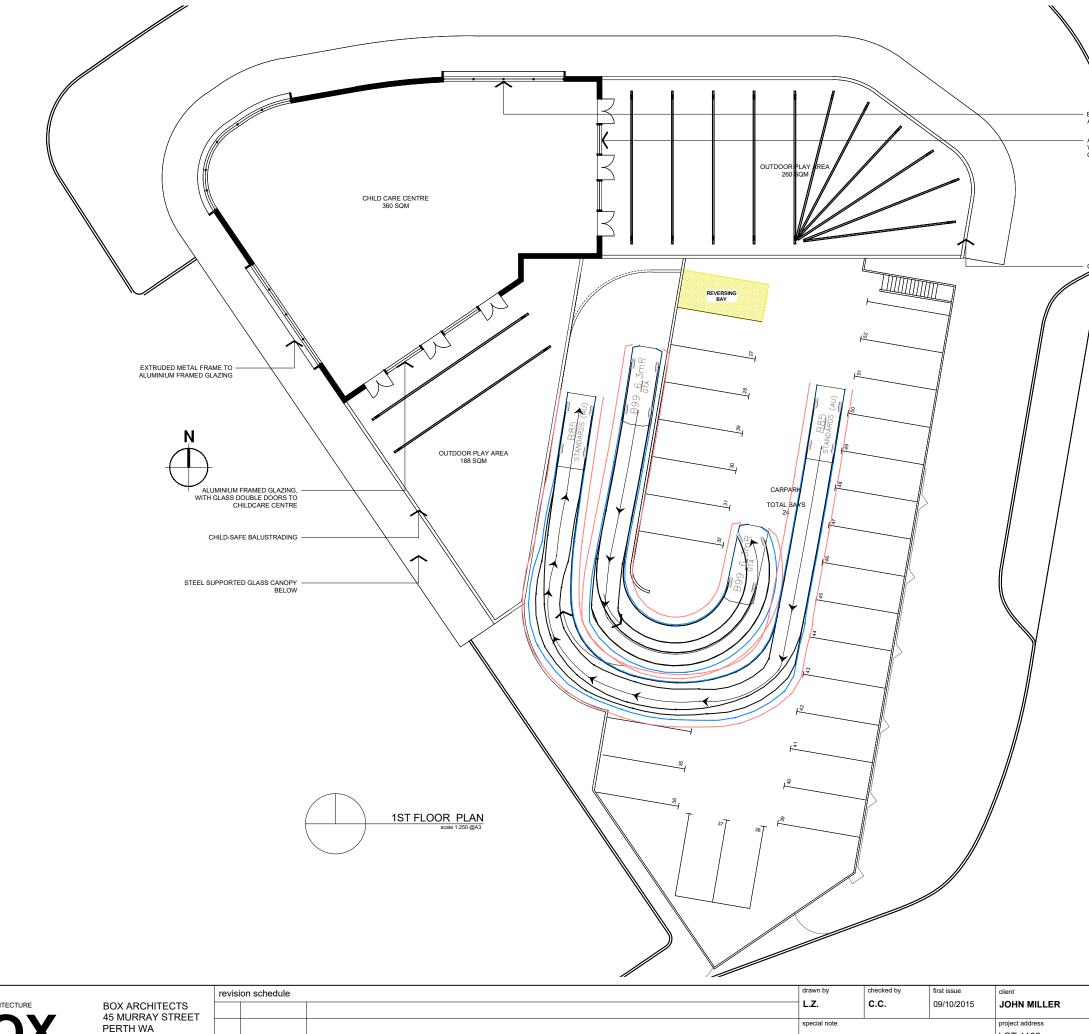


		revisio	on schedule		drawn by	checked by	first issue	client		date
TERIORS	BOX ARCHITECTS 45 MURRAY STREET PERTH WA 6000				L.Z. C.C.	09/10/2015	JOHN MILLER	ISSUED FOR D.A APPROV	<b>AL</b> 28/04/2016	
							1	project address	drawing name GROUND FLOOR PLAN	scale N 1:250@A3
					STARTING ANY W	MUST BE CHECKED ORKS OR PRODUCIN	IG ANY SHOP	LOT 1182 CNR KINGSBRIDGE & MARCHWOOD	GROUND FLOOR PL	IN 1.230@A3
	THESE DRAWINGS ARE COPYRIGHT AND REMAIN THE PROPERTY OF BOX ARCHITECTS				TO SCALED DRAV	WRITTEN DIMENSION VINGS.	IS IN PREFERENCE		revision D	
		THE PROPERTY OF BOX ARCHITECTS	REV A	02/12/2015	REVISED TENANCIES				BUTLER	15116/0



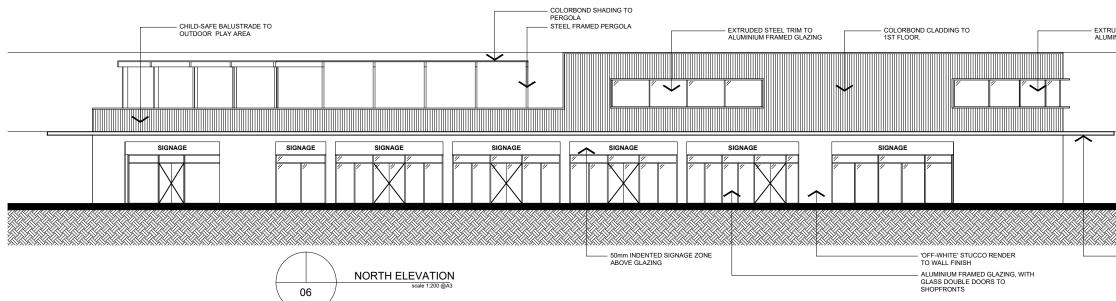
ARCHITECTURE
BOX
INTERIORS

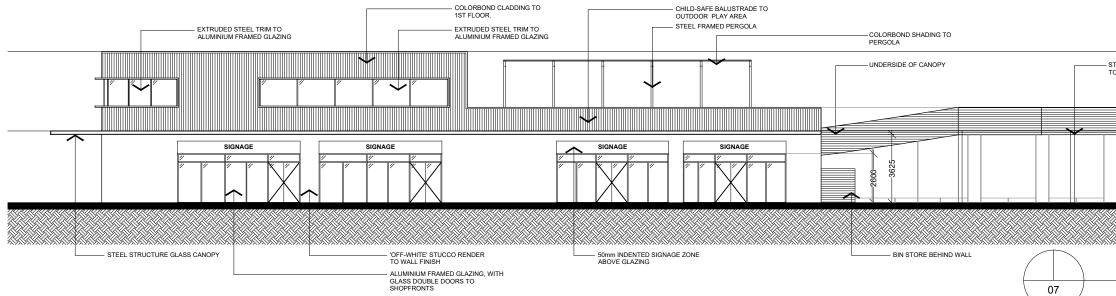
	1613	on schedule					
BOX ARCHITECTS 45 MURRAY STREET			L.Z.	C.C.	09/10/2015	JOHN MILLER	
PERTH WA 6000		special note			project address		
				ALL DIMENSIONS N	LOT 1182		
				STARTING ANY WORKS OR PRODUCING ANY SHOP			CNR KINGSBRIDGE BLVD BUTLER
THESE DRAWINGS ARE COPYRIGHT AND REMAIN THE PROPERTY OF BOX ARCHITECTS				DRAWINGS. USE W TO SCALED DRAW			
	REV A	02/12/2015	REVISED TENANCIES				


- EXTRUDED METAL FRAME TO ALUMINUM FRAMED GLAZING


ALUMINUM FRAMED GLAZING, WITH GLASS DOUBLE DOORS TO CHILDCARE CENTRE

-SAFE BALUSTRADING









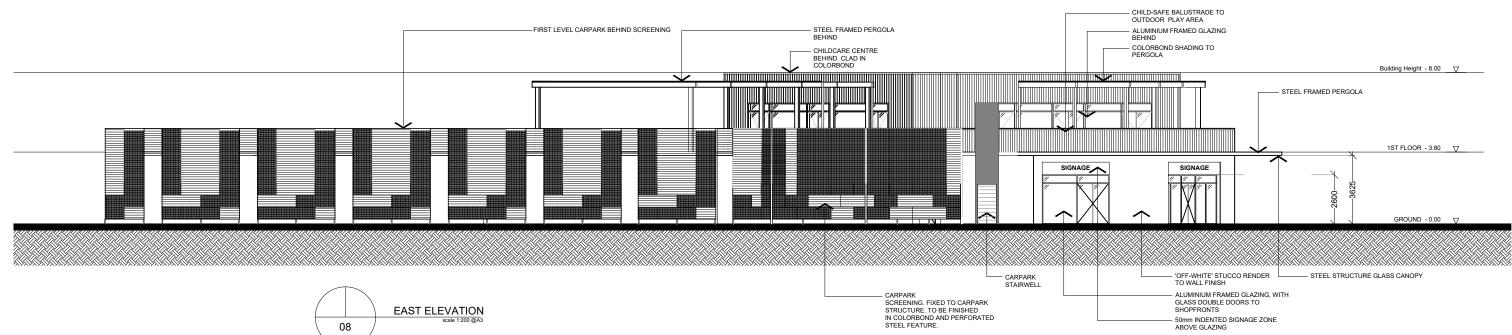
SOUTH WEST ELEVATION scale 1:200 @A3

	ISSUED FOR D.A	APPROVAL	date 28/04/2016
E & MARCHWOOD	drawing name	ELEVATIONS 1	scale 1:200@A3
	drawing #	15116/10	revision

GROUND - 0.00 🗸

ARCHITECTURE BOOX INTERIORS	BOX ARCHITECTS 45 MURRAY STREET PERTH WA 6000 THESE DRAWING ARE COPYRIGHT AND REMAIN THE PROPERTY OF BOX ARCHITECTS	revision schedule	drawn by	checked by C.C.	first issue 09/10/2015	JOHN MILLER	ISSUED FOR D.A APP	PROVAL	<sup>date</sup> 28/04/2016
			ALL DIMENSIONS MUST BE CHECKED PRIOR TO STARTING ANY WORKS OR PRODUCING ANY SHOP DRAWINGS. USE WRITTEN DIMENSIONS IN PREFERENCE TO SCALED DRAWINGS.			project address LOT 1182 CNR KINGSBRIDGE & MARCHWOOD BLVD BUTLER	drawing name	EVATIONS 2	scale 1:200@A3
							drawing # 151	16/11	revision 0





ALUMINIUM FRAMED GLAZING, WITH GLASS DOUBLE DOORS TO SHOPFRONTS - SOMM INDENTED SIGNAGE ZONE ABOVE GLAZING