# **BOUNDARY** 1730 mm $_{\nu}$ $_{\nu}$ 500 mm S/B PROPOSED PATIO FL -0.086 / -1c **HATCHED** 14440 mm **EXISTING RESIDENCE** FFL 0.00 / 0c BOUNDARY **DRIVEWAY EXISTING** CROSSOVER

# **GENERAL CONSTRUCTION NOTES:**

- ALL CONSTRUCTION TO CONFORM TO B.C.A AND AUSTRALIAN STANDARDS AND IN ACCORDANCE WITH RELEVANT SERVICES AND AUTHORITY REGULATIONS
- ALL DIMENSIONS ARE TO BE CONFIRMED BY BUILDER ON SITE. REFERENCE TO WRITTEN DIMENSIONS TO BE TAKEN IN PREFERENCE TO SCALED.
- ALL SEWER AND STORMWATER DRAINAGE
- IS TO BE IN STRICT ACCORDANCE WITH THE REQUIREMENTS OF THE LOCAL COUNCIL.
  SUITABLE SITE AREA DRAINAGE IS TO BE CARRIED OUT BY THE BUILDER TO ENSURE THAT STORMWATER DOES NOT POND AGAINST ANY WALLS OF THE DWELLING.
- CONTRACTOR SHALL PROVIDE ALL NECESSARY FLASHINGS, CAPPINGS AND OTHER ITEMS REQUIRED TO MAKE THE ROOF WATERTIGHT AND COMPLETE.
- AND COMPLETE.
  REFER TO ENGINEERS DESIGN, DOCUMENTATION
  AND CALCULATIONS FOR DETAILS ON ALL STRUCTURAL COMPONENTS.
- ALL TIMBER FRAMING SHALL BE IN ACCORDANCE WITH AS 1684.2010 (RESIDENTIAL TIMBER FRAMED CONSTRUCTION)
- ALL ELECTRICAL WORK (INC. WIRINGS & INSTALLATIONS) CARRIED OUT, TO BE IN ACCORDANCE WITH AS 3000.

## SITE NOTES

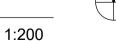
- BUILDER TO VERIFY THE LOCATION OF ALL SERVICES PRIOR TO CONSTRUCTION DO NOT SCALE DIMENSIONS OFF PLAN.
- FIGURED DIMENSIONS TO BE USED AT ALL TIMES.

#### PLUMBING NOTES

- 11. DISCHARGE ROOF WATER DRAINAGE TO STORMWATER CONNECTION POINT AS PER COUNCIL'S REQUIREMENT.
- ROOFING CONTRACTOR AND PLUMBER TO ENSURE THAT THE NUMBER OF DOWNPIPES SHOWN ON PLAN IS ADEQUATE AND LOCATED IN THE OPTIMUM POSITIONS.

**BONANNELLA ENTRANCE** 





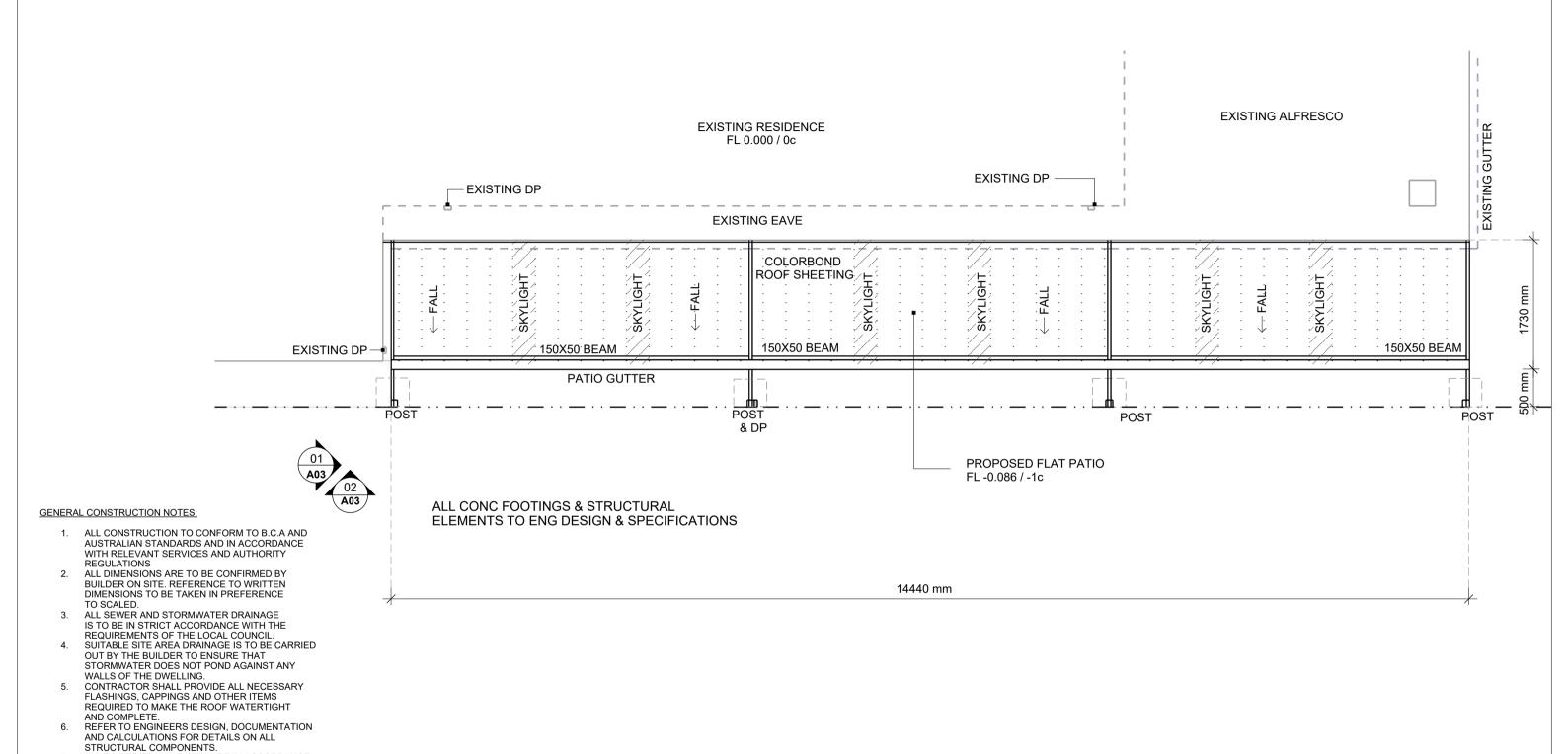
ISSUED FOR COUNCIL APPROVAL



TEL.: 08 9302 1965

ADDRESS LOT 305 - 35 BONANNELLA ENTRANCE SINAGRA	DRAWN JG	DATE MAY 2023	SCALE AS NO	TED @
CITY OF JOONDALUP	CHECKED	DATE	ISSUE	
PROPOSAL	-	-	-	
PROPOSED PATIO	JOB NO.	DRAWING NO.		REV.
SITE PLAN	42893	A01		V1

GROUND LEVELS SHOWN ARE APPROXIMATE, BUILDER IS TO CHECK ALL LEVELS AND POSITION ONSITE WITH OWNER BEFORE COMMENCING WORK.





9. BUILDER TO VERIFY THE LOCATION OF ALL

ACCORDANCE WITH AS 3000.

ALL ELECTRICAL WORK (INC. WIRINGS & INSTALLATIONS) CARRIED OUT, TO BE IN

CONSTRUCTION)

SERVICES PRIOR TO CONSTRUCTION

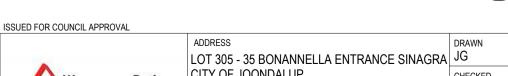
10. DO NOT SCALE DIMENSIONS OFF PLAN.
FIGURED DIMENSIONS TO BE USED AT ALL TIMES.

ALL TIMBER FRAMING SHALL BE IN ACCORDANCE WITH AS 1684.2010 (RESIDENTIAL TIMBER FRAMED

# PLUMBING NOTES

- 11. DISCHARGE ROOF WATER DRAINAGE TO STORMWATER CONNECTION POINT AS PER COUNCIL'S REQUIREMENT.
- 12. ROOFING CONTRACTOR AND PLUMBER TO ENSURE THAT THE NUMBER OF DOWNPIPES SHOWN ON PLAN IS ADEQUATE AND LOCATED IN THE OPTIMUM POSITIONS.

GROUND LEVELS SHOWN ARE APPROXIMATE, BUILDER IS TO CHECK ALL LEVELS AND POSITION ONSITE WITH OWNER BEFORE COMMENCING WORK.



Wanneroo Patios

Wanneroo Patios

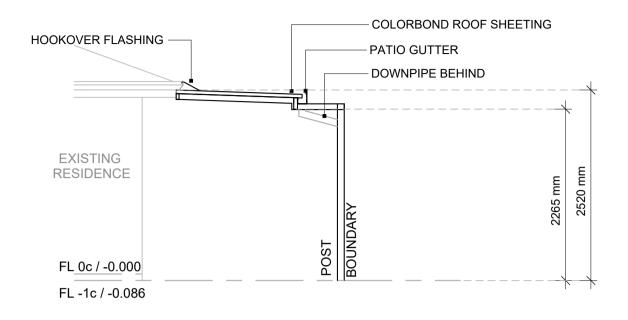
WANNEROOPATIOS.COM.AU
TEL: 08 9302 1965

	ADDRESS	DRAWN	DATE	SCALE		
	LOT 305 - 35 BONANNELLA ENTRANCE SINAGRA	JG	MAY 2023	AS NO	OTED @ A3	
(	CITY OF JOONDALUP	CHECKED	DATE	ISSUE	ISSUE	
	PROPOSAL	-	-	-		
	PROPOSED PATIO	JOB NO.	DRAWING NO.		REV.	
	PLAN VIEW	42893	A02		V1	

PLAN

1:50

02





#### **GENERAL CONSTRUCTION NOTES:**

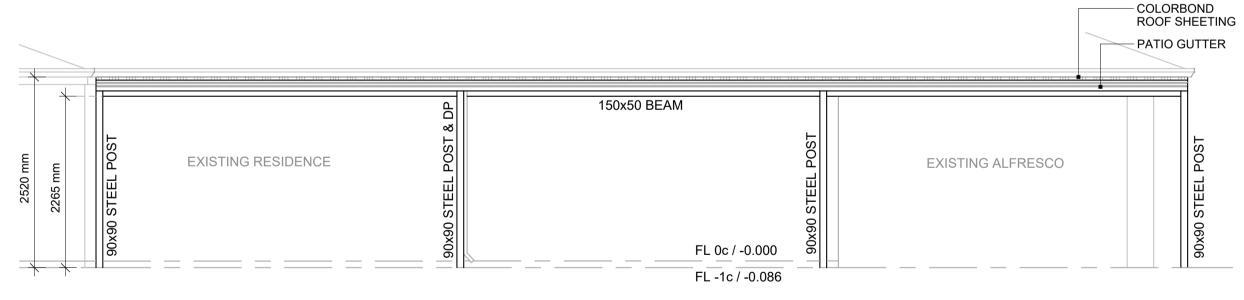
- ALL CONSTRUCTION TO CONFORM TO B.C.A AND AUSTRALIAN STANDARDS AND IN ACCORDANCE WITH RELEVANT SERVICES AND AUTHORITY REGULATIONS
- ALL DIMENSIONS ARE TO BE CONFIRMED BY BUILDER ON SITE. REFERENCE TO WRITTEN DIMENSIONS TO BE TAKEN IN PREFERENCE TO SCALED.
- ALL SEWER AND STORMWATER DRAINAGE
- IS TO BE IN STRICT ACCORDANCE WITH THE REQUIREMENTS OF THE LOCAL COUNCIL.
  SUITABLE SITE AREA DRAINAGE IS TO BE CARRIED OUT BY THE BUILDER TO ENSURE THAT STORMWATER DOES NOT POND AGAINST ANY WALLS OF THE DWELLING.
- CONTRACTOR SHALL PROVIDE ALL NECESSARY FLASHINGS, CAPPINGS AND OTHER ITEMS REQUIRED TO MAKE THE ROOF WATERTIGHT
- AND COMPLETE.
  REFER TO ENGINEERS DESIGN, DOCUMENTATION
  AND CALCULATIONS FOR DETAILS ON ALL STRUCTURAL COMPONENTS.
- ALL TIMBER FRAMING SHALL BE IN ACCORDANCE WITH AS 1684.2010 (RESIDENTIAL TIMBER FRAMED CONSTRUCTION)
- ALL ELECTRICAL WORK (INC. WIRINGS & INSTALLATIONS) CARRIED OUT, TO BE IN ACCORDANCE WITH AS 3000.

## SITE NOTES

- BUILDER TO VERIFY THE LOCATION OF ALL SERVICES PRIOR TO CONSTRUCTION DO NOT SCALE DIMENSIONS OFF PLAN.
- FIGURED DIMENSIONS TO BE USED AT ALL TIMES.

# PLUMBING NOTES

- 11. DISCHARGE ROOF WATER DRAINAGE TO STORMWATER CONNECTION POINT AS PER COUNCIL'S REQUIREMENT.
- ROOFING CONTRACTOR AND PLUMBER TO ENSURE THAT THE NUMBER OF DOWNPIPES SHOWN ON PLAN IS ADEQUATE AND LOCATED IN THE OPTIMUM



**PATIO ELEVATIONS** 1:50

GROUND LEVELS SHOWN ARE APPROXIMATE, BUILDER IS TO CHECK ALL LEVELS

AND POSITION ONSITE WITH OWNER BEFORE COMMENCING WORK.

# Wanneroo Patios WANNEROOPATIOS.COM.AU TEL.: 08 9302 1965

ISSUED FOR COUNCIL APPROVAL

ADDRESS	DRAWN	DATE	SCALE	SCALE	
OLTY OF TOOMS ALLIS	JG	MAY 2023	AS NOTED @ A3		
	CHECKED	DATE	ISSUE		
PROPOSAL	-	-	-		
PROPOSED PATIO	JOB NO.	DRAWING NO.		REV.	
ELEVATIONS	42893	A03		V1	