THIS IS A CONCEPT PLAN ONLY.
 ALL STRUCTURES SUBJECT TO ENGINEERING AND COUNCIL APPROVAL. 3. ALL MEASUREMENTS TO BE CHECKED PRIOR TO CONSTRUCTION.








FEATURE PLANTS

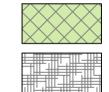
SELECTED FEATURE FLATING
CARDBOARD PLANT, AGAVES, ALOES

PLANTING

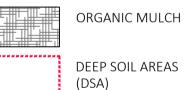








SELECTED ARTIFICIAL TURF







Total = 310m2 (10% of site) CANOPY COVER Proposed Medium Trees (6m canopy) x 3 = 85m2

Proposed Medium/Small Trees (5m canopy) x 11 = 215.8m2 Proposed Small Trees (4m canopy) x 2 = 25m2 Total Canopy Cover = 325.8m2 (10.5% of site)

REFER PAGE 102 FOR PLANTING NOTES



PLANTING PALETTE

Symbol	Species	Common Name	Quantities	Size
Trees:				
AGOfle	Agonis flexuosa	Weeping Peppermint	As shown	100L
BANint	Banksia integrifolia	Coastal Banksia	As shown	100L
BAUbla	Bauhinia blakeana	Hong King Orchid Tree	As shown	100L
EUCtod	Eucalyptus todtiana	Coastal Blackbutt	As shown	100L
EUCuti	Eucalyptus utilis	Coastal Mort	As shown	100L
FRAgri	Fraxinus griffithi	Evergreen Ash	As shown	100L
HAKlau	Hakea laurina	Pin Cushion Hakea	As shown	100L
HYMfla	Hymenosporum flavum	Native Frangipani	As shown	100L
M ELleu	Melaleuca leucadendra	Weeping Paper Bark	As shown	100L
METtho	Metrosideros thom asii	New Zealand Christmas Tree	As shown	100L
OLEeur	Olea europaea	Bambalina Olive	As shown	100L
Shrubs and Grou				
CARaus	Carpobrotus 'Aussie Rambler'	Pig Face		
CAScou	Casuarina glauca 'Cousin It'	Cousin It	3/m2	140m m
CLImin	Clivia miniata	Bush Lily	3/m2	140m m
CONcan	Conostylis candicans	Grey Cotton Heads	3/m2	140m m
DIAeme	Dianella tasmanica 'Emerald Arch'	Emerald Arch	3/m2	140m m
DIAbla	Dianella tasmanica 'Blaze'	Blaze	3/m2	140m m
DICsil	Dichondra 'Silver Falls'	Silver Falls	3/m2	140m m
GAZtom	Gazania tomentosa	Silver Leaf Gazania	3/m2	140m m
EREblu	Eremophila 'Blue Horizon'	Blue Horizon	3/m2	140m m
FlCnod	Ficinia nodosa	Knotty Club Rush	3/m2	140m m
HARwhi	Hardenbergia violaceae 'White Out'	White Native Wisteria	3/m2	140m m
IJN∞n	Junierus conferta	Shore Juniper	3/m2	140m m
LEUbro	Leucophyta brownii	Silver Cushion Bush	3/m2	140m m
LIMper	Limonium perezii	Sea Lavender	3/m2	140m m
LIRjus	Liriope muscari 'Just Right'	Just Right'	3/m2	140m m
LOM sea	Lomandra 'Seascape'	Seascape	3/m2	140m m
LOMtan	Lomandra 'Tanika'	Tanika	3/m2	140m m
PITmis	Pittosporum tobira 'Miss Muffet'	Miss Muffet	3/m2	200m m
MELlit	Melaleuca 'Little Nessie'	Dwarf Honey Myrtle	3/m2	200m m
MYOpar	Myoporum parvifolium 'Yareena'	Yareena	3/m2	140m m
OLEaxi	Olearia axillaris 'Little Smokey'	Little Smokey	3/m2	140m m
PHIaxn	Philodendron xanadu	Xanadu	3/m2	200m m
POAlab	Poa labillardierei	Tussock Grass	3/m2	140m m
RHAspi	Rhagodia spinescens	Spiny Saltbush	3/m2	140m m
RHAori	Rhapiolepsis 'Oriental Pearl'	Dwarf Indian Hawthorn	3/m2	200m m
ROScre	Rosmarinus prostrate	Creeping Rosemary	3/m2	140m m
SANtri	Sansevieria trifasciata laurentii	Mother-in-law's Tongue	3/m2	200m m
SCAcra	Scaevola crassifolia	Thick-leaved Scaevola	3/m2	140m m
SCAhum	Scaevola humilis 'Purple Fusion'	Fan Flower	3/m2	140m m
WESaus	Westringia 'Aussie Box'	Aussie Box	3/m2	140m m
WESgre	Westringia 'Grey Box'	Grey Box	3/m2	140m m
F4 5' 1				
Feature Plants:	A	F 4-9	A - OI-	401
AGAatt	Agave attenuata	Foxtail	As Shown	12L
ALOtop	Aloe hybrid	Topaz	As Shown	12L
STRreg	Strelitzia reginea	Bird of Paradise	As Shown	12L
ZAMfur	Zamia furfuracea	Cardboard Palm	As Shown	12L

PLANTING IMAGES





















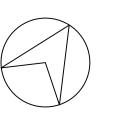
JINDALEE DEVELOPMENT LANDSCAPE CONCEPT PLAN - GROUND FLOOR

DEVELOPMENT APPROVAL

PAGE 101

REV B

SCALE 1:200 @A1





Innaloo WA 6018

mob: 0450 965 569

email: kelsie@kdla.com.au

kelsie davies

landscape architecture

JOB No. 0182